PTS810 Series

Microminiature SMT Top Actuated





Specifications

Function	Momentary action		
Contact Arrangement	1 make contact = SPST NO		
Terminals	J type for SMT		
Travel	160 & 260 gf: 0.15mm ± 0.1mm 400 & 600 gf: 0.20mm ± 0.1mm		

Electrical Characteristics

Max. Voltage	16 VDC	
Max. Current DC	50 mA	
Dielectric Strength	250 vA C (1mn)	
Contact Resistance	≤ 500 mΩ	
Insulation Resistance	≥ 100 MΩ	
Bounce Time	≤ 10 ms	

Environmental Characteristics

Operating Temperature	-40°C to 85°C
-----------------------	---------------

Description

Control panels, keyless entry products and remote control devices all feature the PTS810 series microminiature SMT top actuated switches. Available in a thickness of 2.5mm with a 4.2 x 3.2mm footprint, the PTS810 is recognized by designers for being reliable and long-lasting in the face of constant use.

Features & Benefits

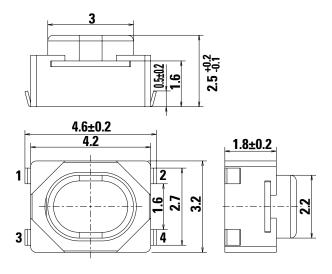
- 4.2 x 3.2 mm footprint
- High number of cycles
- 2.5 mm thickness
- Color coded actuators

Applications

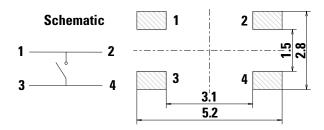
- Control panels
- Nomad devices

■ Remote controls

Dimensions (mm)



Recommended PCB Layout







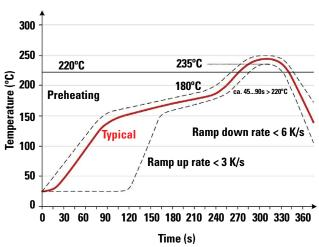
Mechanical Characteristics

Item Description	Operation Force (gf)	Operating Life (operations)
PTS810 SJM 250 SMTR LFS	160 ± 50	150,000
PTS810 SJK 250 SMTR LFS	260 ± 70	50,000
PTS810 SJG 250 SMTR LFS	400 ± 100	100,000
PTS810 SJS 250 SMTR LFS	600 ± 150	150,000

Notes:

Specifications listed above are for switches with standard options. For information on specific and custom switches, consult Customer Service Center. The PTS series is not certified for using in Automotive application and no PPAP. However, in the case of some automotive accessories and specific applications for 2 and 3 wheeled vehicles the PTS is widely used and very suitable.

Soldering Profile



Note: Up to 2 reflow cycles in accordance with the above temperature profile

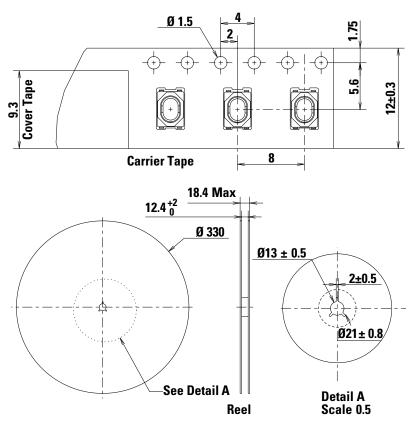
Soldering process: Depending on the application, this component is suited to the following methods:

- This component is suited to the following methods: Infrared Reflow Soldering in accordance with J-STD-020
- Terminals being silver or gold plated over a nickel barrier, the use of slightly activated flux is suitable.
- Lead free soldering process in accordance with the definition on the left





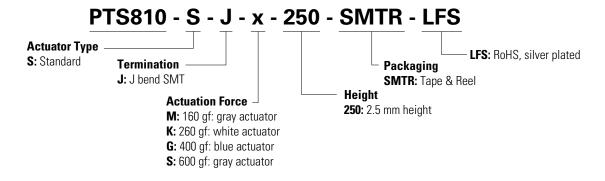
Packaging Dimensions (mm)



Note: Switches in reels of 2,900 pieces. Dimensions of reels according to EIA 481B. External diameter 330 mm.

Ordering Number

Our easy build-a-switch concept allows you to mix and match options to create the switch you need. To order, select desired option from each category and place it in the appropriate box. For any part number different from those listed above, please consult your local representative.



Liability Limitation

This datasheet does not provide enough information for applications that require a certain level of quality or safety such as automotive, medical systems, or safety equipement. Please contact customer service for the contractual specification package.

Disclaimer Notice - Information furnished is believed to be accurate and reliable. However, users should independently evaluate the suitability of and test each product selected for their own applications. Littelfuse products are not designed for, and may not be used in, all applications. Read complete Disclaimer Notice at http://www.littelfuse.com/disclaimer-electronics.

