

### Gain Equalizer

50Ω 8 dB DC to 6 GHz

**EQY-8-63+** 

#### **THE BIG DEAL**

- 8.2 dB Slope
- Small Package 2x2mm MCLP™
- · Wide Bandwidth, DC to 6 GHz
- Excellent Return Loss, 20 dB typ.



Generic photo used for illustration purposes only

CASE STYLE: MC1631-1

### **APPLICATIONS**

- Cellular
- PCS
- Communications
- Radar
- Defense

### +RoHS Compliant The +Suffix identifies RoHS Compliance. See our website for methodologies and qualifications

#### **PRODUCT OVERVIEW**

EQY-8-63+ is an absorptive Gain Equalizer fabricated using highly repetitive GaAs IPD\* MMIC process incorporating resistors, capacitors and inductors having negative insertion loss slope. EQY-8-63+ has a nominal attenuation slope of 8.2 dB and is packaged in tiny  $2 \times 2 \text{ mm}$ , 8-Lead MCLP<sup>TM</sup> package.

### **KEY FEATURES**

Feature	Advantages
Negative Insertion Loss Slope vs. Frequency	Useful for compensating negative gain slope of amplifiers, receivers, transmitters to achieve flat gain versus frequency.
Wide range of values 1,2,3,4,5,6,8 & 10 dB	Enables circuit designer to change nominal insertion loss values without motherboard redesign making the EQY series ideal for select at test application.
Wideband operation, DC to 6 GHz	Supports a wide array of applications including wireless cellular, microwave communications, satellite, defense and aerospace, medical broadband and optic applications.
Excellent Power Handling Capability +31 dBm	Enables its use at the output of a variety of amplifiers
Small Size and simple to use (2x2mm)	As a single chip solution, the EQY series occupies less board space than a lumped element approach, minimizes component count and ensures repeatable performance over wide frequency range.

\*GaAs IPD (Gallium Arsenide Integrated Passive Device)

REV. B ECO-022431 EQY-8-63+ MCL NY 240718



### Gain Equalizer

 $50\Omega$  8 dB DC to 6 GHz

**EQY-8-63+** 

### ELECTRICAL SPECIFICATIONS¹ AT +25°C, 50Ω, UNLESS OTHERWISE NOTED.

Parameter	Condition (GHz)	Min.	Тур.	Max.	Units
Frequency Range		DC		6	GHz
Insertion Loss	0.01	8.3	8.7	8.9	
	1	_	7.2	_	
	2	_	4.8	_	
	3	2.4	2.7	3.0	dB
	4	_	1.5	_	
	5	_	0.8	_	
	6	0.1	0.5	0.7	
VSWR	0.01 -1	_	1.14	_	
	1 - 2	_	1.12	_	
	2 - 3	_	1.14	_	.4
	3 - 4	_	1.16	_	:1
	4 - 5	_	1.19	_	
	5 - 6	_	1.21	_	

 $<sup>1.\</sup> Measured\ on\ Mini\text{-}Circuits\ Characterization\ Test\ Board\ TB-1041-8-63+.\ See\ Characterization\ Test\ Circuit\ (Fig.\ 1)$ 

### **ABSOLUTE MAXIMUM RATINGS<sup>2</sup>**

Parameter	Ratings	
Operating Case Temperature	-40°C to +85°C	
Storage Temperature	-65°C to +150°C	
RF Input Power	+31 dBm	

<sup>2.</sup> Permanent damage may occur if any of these limits are exceeded.

## Gain Equalizer

**EQY-8-63+** 

50Ω 8 dB DC to 6 GHz

#### SIMPLIFIED SCHEMATIC & PAD DESCRIPTION



Function	Pad Number Description		
RF-IN	2	RF-Input pad	
RF-OUT	7	RF-Output pad	
GND	1,8 & Paddle	Ground	
NC	3-6	No connection, connected to ground externally	

### **CHARACTERIZATION TEST CIRCUIT**

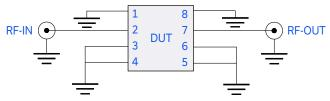


Fig 1. Block Diagram of Test Circuit used for characterization. Test Board TB-1041-8-63+ Conditions: Attenuation & Return Loss  $\rm P_{IN}$ =0 dBm

### **PRODUCT MARKING**



Marking may contain other features or characters for internal lot control

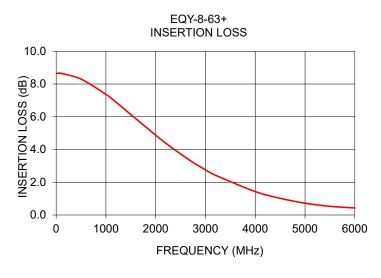
# Gain Equalizer

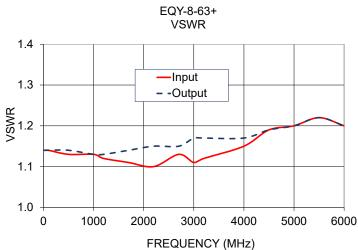
**EQY-8-63+** 

 $50\Omega$  8 dB DC to 6 GHz

### **TYPICAL PERFORMANCE DATA AT +25°C**

Frequency (MHz)	Insertion Loss (dB)	Input VSWR (:1)	Output VSWR (:1)
10	8.65	1.14	1.14
50	8.66	1.14	1.14
100	8.65	1.14	1.14
500	8.30	1.13	1.14
1000	7.37	1.13	1.13
1200	6.90	1.12	1.13
1700	5.63	1.11	1.14
2200	4.39	1.10	1.15
2700	3.31	1.13	1.15
3000	2.76	1.11	1.17
3200	2.43	1.12	1.17
4000	1.43	1.15	1.17
4500	1.02	1.19	1.19
5000	0.72	1.20	1.20
5500	0.53	1.22	1.22
6000	0.43	1.20	1.20







# MICROWAVE Gain Equalizer

**EQY-8-63+** 

50Ω 8 dB DC to 6 GHz

### ADDITIONAL DETAILED TECHNICAL INFORMATION IS AVAILABLE ON OUR DASHBOARD.

**CLICK HERE** 

Performance Data	Data Table
Performance Data	Swept Graphs
Case Style	MC1631-1 Plastic package, Lead finish: Matte-tin
Tape & Reel Standard quantities available on reel	F66 7" reels with 20, 50, 100, 200, 500, 1K, 2K or 3K devices
Suggested Layout for PCB Design	PL-576
Evaluation Board	TB-1041-8-63+
Environmental Ratings	ENV08T1

### **ESD RATING**

Human Body Model (HBM): Class 2 (Pass 2000V) in accordance with ANSI/ESD STM 5.1 - 2001 Machine.

#### NOTES

- A. Performance and quality attributes and conditions not expressly stated in this specification document are intended to be excluded and do not form a part of this specification document.
- B. Electrical specifications and performance data contained in this specification document are based on Mini-Circuit's applicable established test performance criteria and measurement instructions.
- C. The parts covered by this specification document are subject to Mini-Circuits standard limited warranty and terms and conditions (collectively, "Standard Terms"); Purchasers of this part are entitled to the rights and benefits contained therein. For a full statement of the standard terms and the exclusive rights and remedies thereunder, please visit Mini-Circuits' website at <a href="www.minicircuits.com/terms/viewterm.html">www.minicircuits.com/terms/viewterm.html</a>

